## ESL300W-NP

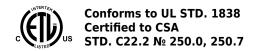
## **Magnetic Non Dimmable MT**

Outdoor Stainless Steel Enclosure

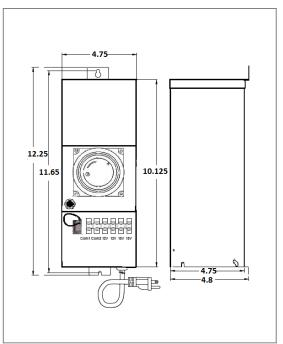
Multi Tap: 12VAC and 15VAC Total Wattage: 300W max Input Voltage: 120V 60Hz

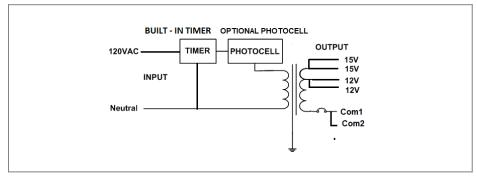












#### **Transformer**

Non dimmable if use timer or/and photocell Temperature class B(130°C) Timer and photocell build in options

# Housing

The actual transformer 300W is encapsulated in the enclosure The enclosure is Stainless Steel, NEMA 3R rated

Wiring compartment has 2 knockouts sizes for 3/8 inch screw cable connectors

Enclosure Temperature does not exceed 65°C at 45°C ambient and fully loaded

Dimensions (inch): H = 12.25, W = 4.75, D = 4.8

Weight (LBs): 14

### **Electrical Parameters**

Input Voltage:	120V 60Hz
Max. input current at full load	: <b>2.5A</b>
Output voltage without load:	12/ 15VAC
Output voltage fully loaded:	14.5VAC
Max. Total Wattage:	300W
Max. Output Current:	25/ 20A
Efficiency:	90%

Mailing Address: 646 Flinn Ave. Unit B, Moorpark , CA 93021 Tech support: Arik Nirenberg phone: 818-904-3309 Fax: 818 904 3327 info@emcod.com techsupport@emcod.com