













Class P
LED class 2 output
For Dry and Damp Location

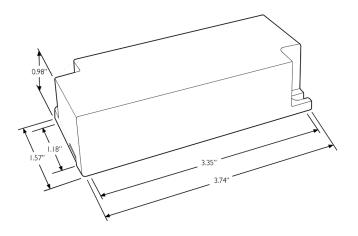
The Philips Advance Xitanium range of phase-cut dimming LED drivers are perfectly suited for commercial fittings in downlight and track lighting applications. These models offer the flexibility of precise output of drive currents from selectable settings and are compatible with a variety of electronic low voltage dimmers to deliver reliably smooth dimming performance. The drivers are offered in a compact form factor suitable for use in elegantly unobtrusive fixture designs. Rated for long life with efficient performance, these drivers are excellent design choices for LED downlight fixtures offering the benefits of long-lasting energy savings with low maintenance costs.

Specifications

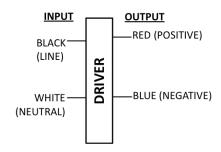
| Input Voltage (Vac) | Output Power (W) | Output Voltage (V) | Output Current (A) | Efficiency@ Max Load and 75°C Case | Max Case Temp. (°C) | Input Current (A) | Max. Input Power (W) | THD @ Max Load (%) | Power Factor @ Max Load | Surge Protection (Combi- Wave, KV) | Envir. Protection Rating |
|---------------------------|------------------------|--------------------------|--------------------------|---|---------------------------|-------------------------|-------------------------------|-----------------------------|-------------------------------|---|--------------------------------|
| 120 | 20 | 20 15 - 30 0.4 - 0 | 0.4 - 0.7 | 85 | Life-75°C | 0.2 | 25 | <10% | >0.95 | 2.5 | III danan 0 day |
| 277 | | | | Max-85°C | 0.1 | 25 | <25% | >0.86 | 2.5 | UL damp & dry | |

Enclosure

| | In. (mm) |
|-----------------|-----------|
| Case Length | 3.74 (95) |
| Case Width | 1.57 (40) |
| Case Height | 0.98 (25) |
| Mounting Length | 3.35 (85) |
| Overall Length | |



Wiring Diagram



Input and output use lead wires.

Lead-wires are input 18AWG / output 22AWG 105C/600V stranded copper.

Standard lead length is 150mm (± 10 mm) on all wires outside the can.

All wires have tinned ends.

| Dimming | Dimming Range (with specified dimmers) | Minimum Output Current (A) | Other Comments |
|--|--|----------------------------------|-------------------|
| LE + TE Leading Edge & Trailing Edge | 2% ~ 100% | 0.008 | |

Xitanium_20W_0_4to0_7A_XI020C070V030RNP2_PAd-1639DS 11/16 page1of 9

Features

- 50,000+ hour lifetime¹
- UL Class 2 output with adjustable drive current
- · Leading edge/Trailing edge dimming
- · Compact form factor

Benefits

- Enables easy design-in with excellent thermal performance
- Enables simple, fast, flexible application-specific configurations
- · Enables light levels suited for the application
- · Enables design of low-profile fixtures

Application

- · Indoor downlight and track applications
- · Retail, hospitality

Electrical Specifications

All the specifications are typical and at 25°C Tcase unless specified otherwise.

Product Data

| Order Information | | | |
|--|---|--|--|
| Full Product Code | XI020C070V030RNP2M (Mid-Pack, 48pcs/Box), 12NC: 929000766113 | | |
| Line Frequency | 50/60Hz | | |
| Min. Mains Voltage Operational | 108 Vac | | |
| Max. Mains Voltage Operational | 305 Vac | | |
| Output Information | | | |
| Maximum Open Circuit Voltage | <60Vdc | | |
| Output Current Ripple | 30% max @ max lout | | |
| Output Current Tolerance (within full output operating range) | 400mA: (-10% / +5%) 500mA: (-10% / +5%) 600mA: (-8% / +5%) 700MA: (-8% / +5%) Output Current variation includes effects of line & load regulation, temperature variation and component tolerances | | |
| Protections | Short Circuit, Open Circuit Protection for LED + and LED – and Temperature Foldback | | |
| Features | | | |
| 0-10V Dimming | LE + TE dimming | | |
| AOC (Adjustable Output Current) | 400mA to 700mA via DIP switches (refer to figure & notes in the Electrical Specification section) | | |
| Environment & Approbation | | | |
| Operating Ambient Temp. Range | -20°C to +50°C | | |
| Max. Case Temperature (Tcase) | Max. 85°C, Tcase Life: 75°C | | |
| Agency Approbations | UL8750, UL991, CSA250.13-14, C22.2 No. 0.8-12 , Class P (UL, CSA, ETL) | | |
| Electromagnetic Compliance | FCC Title 47 Part 15 Class A, CAN ICES-005 (A) / NMB-005 (A) | | |
| Audible Noise | <24dB Class A | | |
| Weight | 0.27 Lbs / 0.122 kgs | | |
| | • | | |

^{1.} Philips Advance Xitanium LED drivers are manufactured to engineering standards correlating to a designed and average life expectancy of 50,000 hours of operation at maximum rated case temperature. Minimum 90% survivals based on MTBF modeling.

Electrical Specifications

All the specifications are typical and at 25°C Tcase unless specified otherwise.

LE + TE Dimming

Minimum Dim Level: 2% of Iout (minimum 8mA)

Approved Dimmer List

| Manufacturer | Manufacturer Part Number | Type of Dimmer | Min. Number of Drivers per Dimmer | Max. Number of Drivers per Dimmer |
|--------------|-----------------------------|----------------|--------------------------------------|-----------------------------------|
| Lutron | DV-600P | Leading Edge | | |
| | DVELV-303P | Trailing Edge | | |
| | NTELV-600 | Trailing Edge | | |
| | MAELV-600 | Trailing Edge | | |
| | SELV-300P | Trailing Edge | | |
| | DVLV-600P | Leading Edge | | Dimmers can be loaded |
| | NFTU-5A | Leading Edge | 1 | up to 80% of their max |
| | CTCL-153P | Leading Edge | | power rating. |
| | GL-600H | Leading Edge | | |
| | S-600P | Leading Edge | | |
| | PHPM | 277V | | |
| | | | | |
| | | | | |

Electrical Specifications

All the specifications are typical and at 25°C Tcase unless specified otherwise.

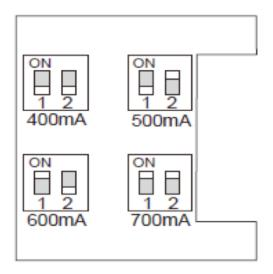
AOC (Adjustable Output Current) Settings

The output current of the driver can be adjusted using the two dip switches provided on the bottom of the driver. The below picture shows the switch positions required to set the current to different levels.

| Switch 1 | Switch 2 | Drive Current |
|----------|----------|-------------------------|
| OFF | OFF | 400mA |
| OFF | ON | 500mA |
| ON | OFF | 600mA |
| ON | ON | 700mA (factory default) |

Notes

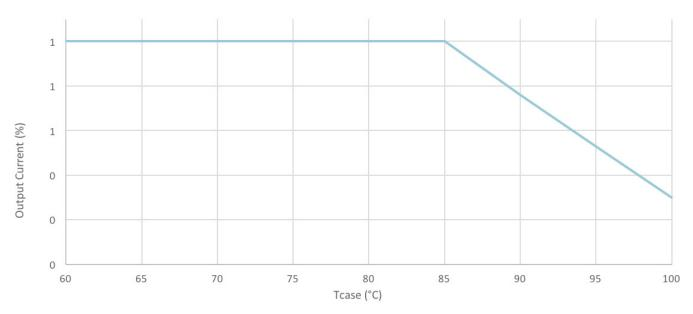
The driver will be shipped out of factory with a default of 700mA.



Electrical Specifications

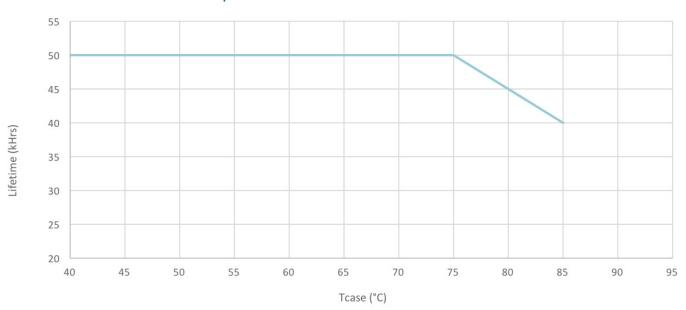
All the specifications are typical and at 25°C Tcase unless specified otherwise.

Output Current Vs. Driver Case Temperature



Note: There is ±5°C tolerance on the driver case temperature.

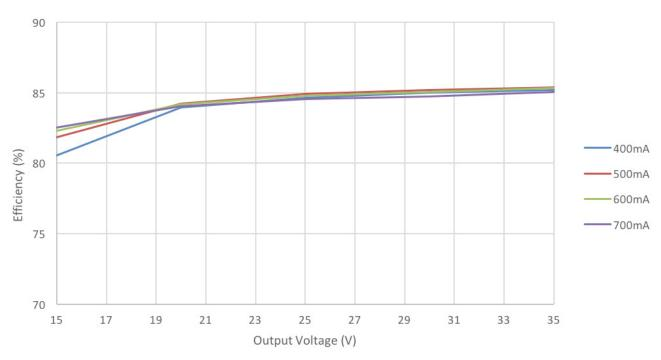
Driver Lifetime Vs. Driver Case Temperature



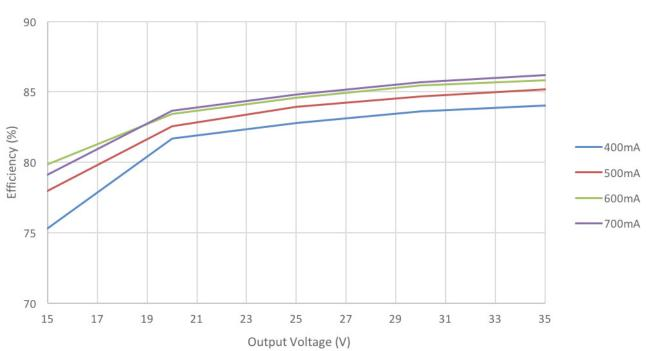
Performance Characteristics

Based on measurements on a typical sample at 70° C case. The accuracy of the measurements is within the tolerance of the measurement instruments.

Efficiency Vs. Output Voltage at 120Vac



Efficiency Vs. Output Voltage at 277Vac

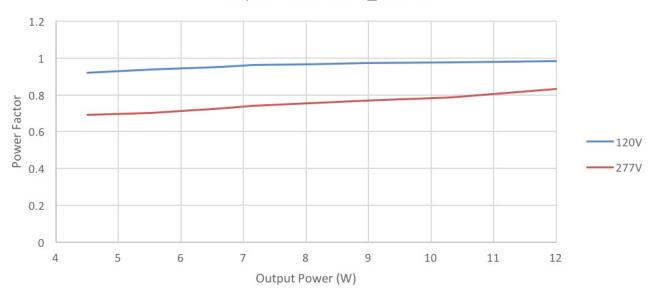


Performance Characteristics

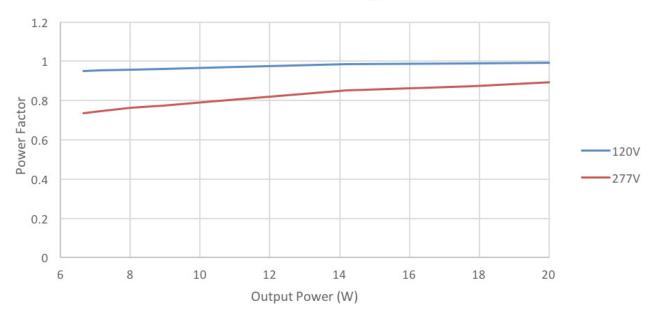
Based on measurements on a typical sample at 70° C case. The accuracy of the measurements is within the tolerance of the measurement instruments.

Power Factor Vs. Output Power

Output Power Vs.PF_400mA



Output Power Vs.PF_700mA

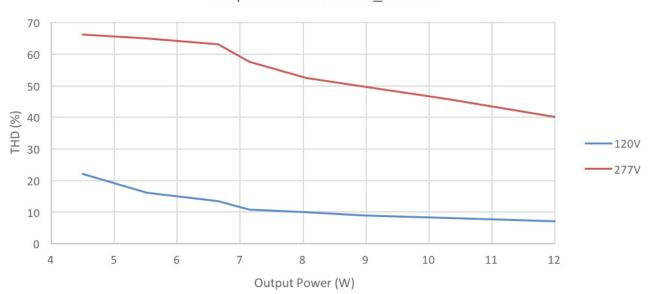


Performance Characteristics

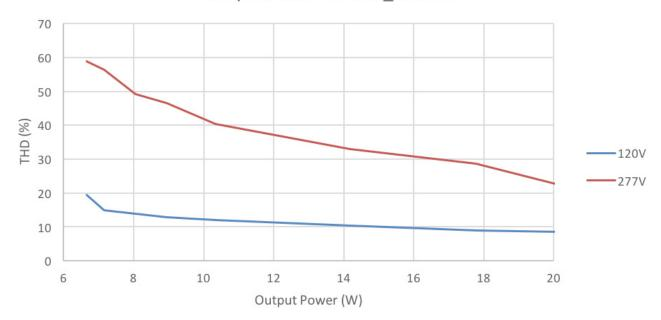
Based on measurements on a typical sample at 70° C case. The accuracy of the measurements is within the tolerance of the measurement instruments.

Total Harmonic Distortion (THD) Vs. Output Power

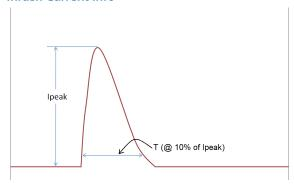
Output Power Vs.THD_400mA



Output Power Vs.THD_700mA



Inrush Current Info



| Vin | Ipeak | T (@ 10% of Ipeak) | |
|----------|-------|--------------------|--|
| 120 Vrms | 1A | 300µS | |
| 277 Vrms | 2.3A | 60µS | |

Inrush current is measured at peak of the corresponding line voltage. Source impedance per NEMA 410.

Lightning Surge Info

| ANSI Surge Type | Differential Mode (L-N) |
|----------------------------|-------------------------|
| 100kHz Ring Wave (w/t 30Ω) | 2.5KV |

Isolation

| Isolation | Input | Output | |
|-----------|---------|---------|--|
| Input | NA | 2xU+1kV | |
| Output | 2xU+1kV | NA | |

U = Max working voltage

© 2016 Philips Lighting Holding B.V. All rights reserved. Philips reserves the right to make changes in specifications and/or to discontinue any product at any time without notice or obligation and will not be liable for any consequences resulting from the use of this publication. philips.com/leddrivers



Philips Lighting North America Corporation 10275 W. Higgins Road, Rosemont IL 60018 Tel: 800-322-2086 Fax: 888-423-1882 Customer/Technical Service: 800-372-3331 OEM Support: 866-915-5886

Philips Lighting Canada Ltd. 281 Hillmount Rd, Markham, ON, Canada L6C 2S3 Tel. 800-668-9008